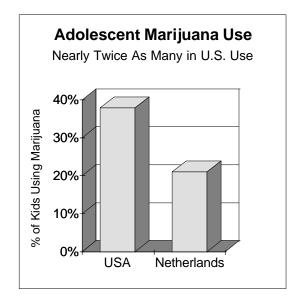
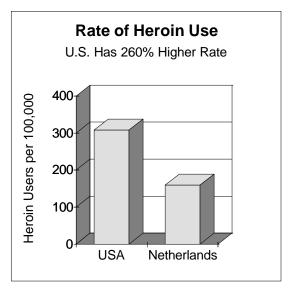
## Fact Sheet: Drug Use in the United States and the Netherlands

August 1998

Which Country Is Doing A Better Job Of Controlling Drugs?

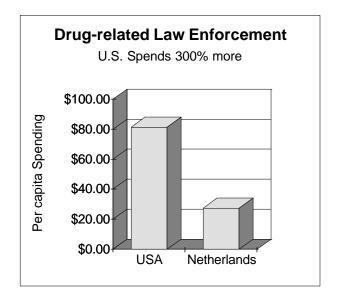


**Figure 1** USA: 38%. National Institute on Drug Abuse, (1997).<sup>1</sup>Netherlands: 21%. National Institute of Health and Addiction.<sup>2</sup>

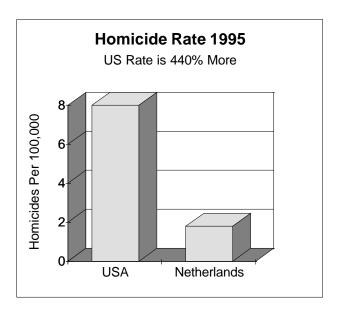


**Figure 2** USA: 308/100,000. US Census Data and Abt. & Associates for ONDCP.<sup>3</sup> Netherlands: 160/100,000. Dutch Ministry of Health, Welfare and Sport.<sup>4</sup>

Which Country Is Doing A Better Job Of Controlling Crime?



**Figure 3** USA: \$81/person. ONDCP; MacCound & Reuter; US Census Bureau.<sup>7</sup> Netherlands: \$27/person. Dutch Justice Department; Dutch Department of Health, Welfare and Sport.<sup>8</sup>



**Figure 4** USA: 8/100,000. FBI Uniform Crime Report.<sup>5</sup> Netherlands: 1.8/100,000. Dutch Bureau of Statistics.<sup>6</sup>

## Common Sense for Drug Policy: 703-354-5694

## Sources:

<sup>1</sup> 1997 data shows lifetime prevalence of marijuana use of 38.13% for adolescents as shown by mean score of 8<sup>th</sup>, 10<sup>th</sup> and 12<sup>th</sup> grade respondents. (<u>Monitoring the Future Survey</u>, National Institute on Drug Abuse, December, 1997). Age groups are estimated from grade levels given in survey in order to allow comparability.

<sup>2</sup> Recent research among pupils 12-18 year olds shows lifetime prevalence of marijuana in this group is 20.9% ("Key Data -Smoking, Drinking, Drug Use & Gambling Among Pupils Aged 10 Years or Older" by W.M. de Zwart, H. Stam & S.B.M. Kuiplers, published by the Netherlands Institute of Health and Addiction, 1997, page 26, table 13).

<sup>3</sup> Data based on 1995 estimates of heroin users in U. S. of 810,000 hard core users, or .31% of the population (308/100,000). Does not include additional 320,000 occasional users, .11% of population, for a total of 1,130,000 heroin users or .43% of the population (430/100,000). (<u>What America's Users Spend on Illegal Drugs, 1988-1995</u>), Abt. Associates Inc., Commissioned by the White House ONDCP, September 29, 1997). Total population I 1995 of 263,000,000 used in calculations (U.S. Bureau of the Census, <u>Statistical Abstract of the United States: 1996 (116<sup>th</sup> edition)</u>. Washington, DC, 1996).

<sup>4</sup> There are 25,000 opiate dependent persons in the Netherlands, or .16% of the total population ("Drug Policy in the Netherlands - Continuity and Change," Dutch Ministry of Health, Welfare and Sport [VWS], 1995, based on total population of 15.1 million). <sup>5</sup> The FBI reported that the homicide rate in 1995 was 8 per 100,000 people, for a total of 21, 597 homicides. (<u>Uniform Crime</u> <u>Reports: Dept. of Justice Press Release</u>, 10/13/96)

<sup>6</sup> The Dutch Bureau of Statistics issued a press release on Tuesday July 14, 1998 in response to erroneous reports in the international media. In both 1995 and 1996, the Netherlands recorded 273 homicides, which is a homicide rate of 1.8 persons per 100,000 inhabitants. (Registered Murders in the Netherlands, Press Release, Statistics Netherlands, 7/14/98).

<sup>7</sup> Total federal expenditures on drug related law enforcement in the U.S. in 1997 were \$8.1 billion (<u>National Drug Control Strategy</u>, <u>1997: Budget Summary</u>). Total state and local governments are estimated to spend a total of \$18 billion annually o drug control, with approximately \$13.5 billion to \$14.4 billion (75-80%) of this being devoted to "policing, prosecutions and corrections" (<u>Interpreting Dutch Cannabis Policy: Reasoning by Analogy in the Legalization Debate</u>, by Robert MacCound and Peter Reuter, <u>Science</u>, October 1997, Vol. 278). Thus, total law enforcement expenditures for the U.S. are conservatively estimated at \$21.6 billion, \$80.70 per person (based on total U.S. population in 1997 of 267,636,000 as per U.S. Census Bureau).

<sup>8</sup> Drug related law enforcement spending in the Netherlands in 1995 is estimated at 640 million Dutch Guilders (Dutch Justice Department). The conversion rate as of June 1, 1995 was 1 U.S. Dollar = 1.55 Dutch Guilders (Rabo Bank). Thus the total drug related law enforcement spending for the Netherlands in1995 in US Dollars is \$412,903,225.80 (640,000,000 Guilders / 1.55 = \$412,903,225.80). Based on a total population in 1995 of 15.1 million persons (VWS), per capita drug related law enforcement spending in the Netherlands in 1995 were \$27.34 (\$412,903,225.80/15,100,000 people = \$27.34 per person).

## Common Sense for Drug Policy: 703-354-5694